

^{*1} Dimensions and weights are approximate.



The Panasonic Group strives to be

a Green Innovation Company with a global perspective

Panasonic's Environmental Efforts

Panasonic aims to become the No.1 Green Innovation Company in the Electronics Industry. We believe we can integrate contribution to the environment with business growth by driving green innovation in all aspects of our business practices, and help people lead better and greener lives.

Trademarks and registered trademarks

- Microsoft Windows and Windows Vista are registered trademarks of Microsoft Corporation in the United States and/or other countries.
- IBM is a trademark of International Business Machines Corporation in the United States, other countries, or both.
 Intel and Pentium are trademarks of Intel Corporation in the U.S. and other countries.

- Safety Precaution: carefully read the operating and installation instructions before using this product

Design and specifications are subject to change without notice All photographs in this brochure are simulated

substances to meet the RoHS directive.

DISTRIBUTED BY:

Panasonic

Electronic Whiteboard: http://panasonic.net/pcc/eboard/

Panasonic ideas for life

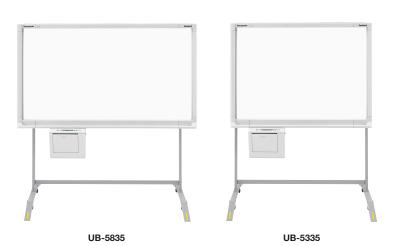
Electronic Whiteboard

UB-5835 UB-5335



Streamline Your Meetings

- ► Panaboard Overlayer Software* Compatibility *Available for downloading from our website.
- ► PC/USB Memory Device Function
- ► Sleek, Low Profile Body
- ► User Friendly Interface
- ► Energy-Saving Design



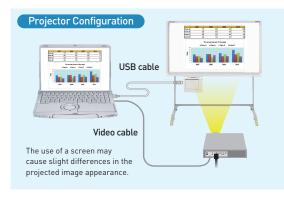
Talk More! — Write Less!


Put an end to meetings where everyone has to take notes, written on whiteboard. The Panasonic electronic whiteboards with built-in printer allow you to simply print your notes or directly save them as a PDF/TIFF on PC or USB flash memory device. This makes meetings more efficient by eliminating the time spent on handwriting notes. The low profile whiteboard body saves space, and the control panel is easy to use. Plus, the Panasonic electronic whiteboards are designed to consume as little energy as possible, even when the unit is in Ready Mode.

Panaboard Overlayer Software* Compatibility

Share and Save Meeting Notes with a PC and Projector

Panaboard Overlayer Software* allows you to utilise a projector to display information from your PC onto the whiteboard, while allowing you to write notes on the board. When the meetings finished, you can save these handwritten notes from the electronic whiteboard to your PC, which can then be merged with the projected image displayed from your PC as a PDF/TIFF file. Documents created with Panaboard Overlayer Software can then be easily distributed to all meeting participants, eliminating the need for handwritten notes.







*Panaboard Overlayer Software can be downloaded from the following website. http://panasonic.net/pcc/support/eboard/download/metallicsoft.html#Panaboard_Overlay_5835

[System Requirements]

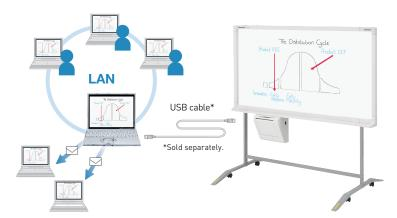
Operating System: Windows® XP SP3 or later / Windows Vista® SP2 or later / Windows 7® SP1 or later (Windows® XP 64-bit edition is not supported.)
Web Browser: Internet Explorer 6.0 or later

PC/USB Memory Device Function

Save Data Directly onto a PC or USB Flash Memory for Efficient File Sharing

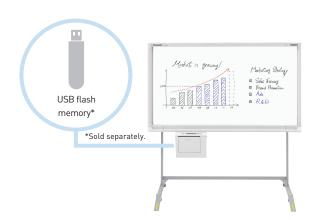
Scan and Save onto a PC

Save handwritten notes from the whiteboard directly onto a PC by simply using a USB cable to connect the whiteboard to a PC. No software or device drivers required.



Scan and Save onto a USB Flash Memory

You can digitally save information written onto the whiteboard directly to a USB flash memory device.





Approximately 70 mm Thick for Easy Wall Mounting

The UB-5835 / UB-5335 Electronic Whiteboard is designed to blend nicely with any office interior, and the slim board, which is approximately 70 mm thick, allows for easy wall mounting.







The Distribution Cycle

User Friendly Interface

All Controls Are Accessible via the Control Panel

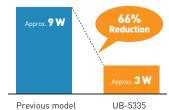
The large control panel of the UB-5835 / UB-5335 is designed for maximum ease of use. The power key is also located on the control panel, making all operations possible right from the panel.

Contrast Indicator Remaining Film Indicator Menu Key Advance Key Power Key Display Window 2-Screen Copy Key

Energy-Saving Design

Ready Mode

The power consumed during standby has been reduced by 1/3 compared with our previous models.



Previous model UB-5335 (UB-5315*) in Ready Mode

*The UB-5315 was introduced in April 2003.

Auto Power Off function*

The power automatically turns off if the unit is not used for approximately one hour after being in Ready Mode. This helps reduce energy costs, if the last person forgets to turn off the power switch.

*Approximately 0.5 W of electricity is consumed even if the power is turned off. The Auto Power Off function can be disabled by the key operator. Also, certain device conditions may prevent the Auto Power Off feature to be activated.

